# Scaling BGP

Geoff Huston APNIC

May 2016

# Through the Routing Lens



# Through the Routing Lens

There are very few ways to assemble a single view of the entire Internet

The lens of routing is one of the ways in which information relating to the entire reachable Internet is bought together

Even so, its not a perfect lens...

## There is no Routing God!

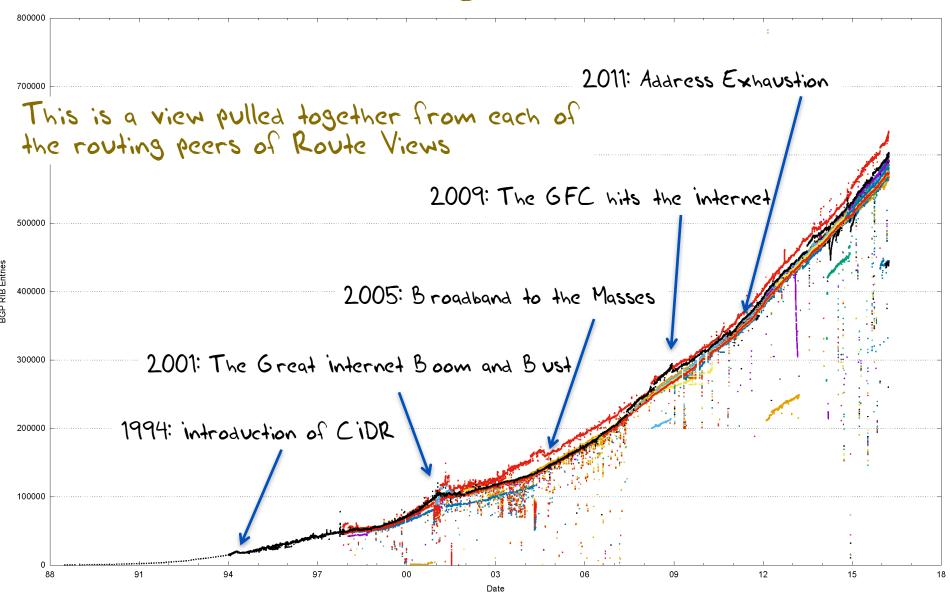
There is no single objective "out of the system" view of the Internet's Routing environment.

BGP distributes a routing view that is modified as it is distributed, so every eBGP speaker will see a slightly different set of prefixes, and each view is relative to a given location

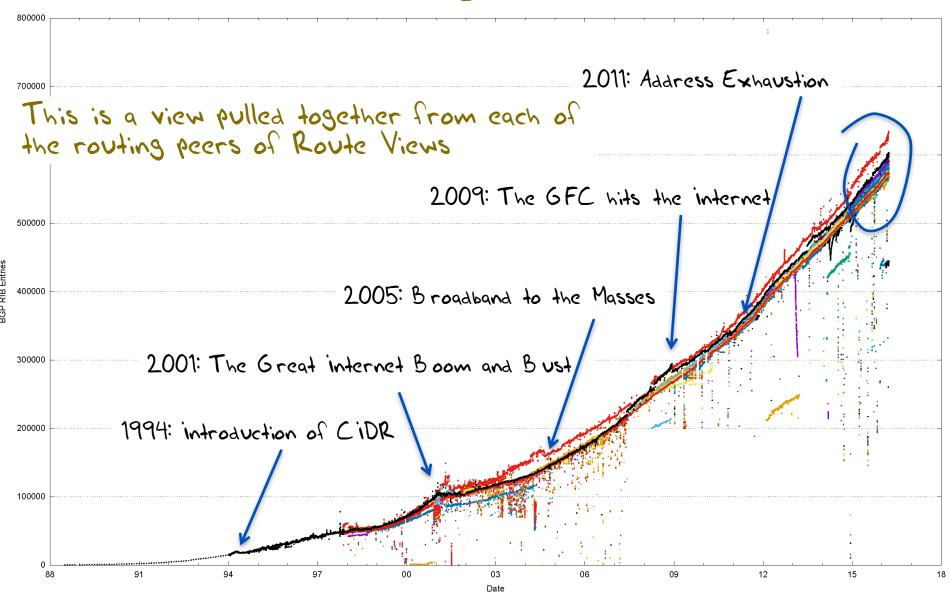
So the picture I will be painting here is one that is drawn from the perspective of AS131072. This is a stub AS at edge of the Internet, and this is an eBGP view.

You may have a similar view from your network.

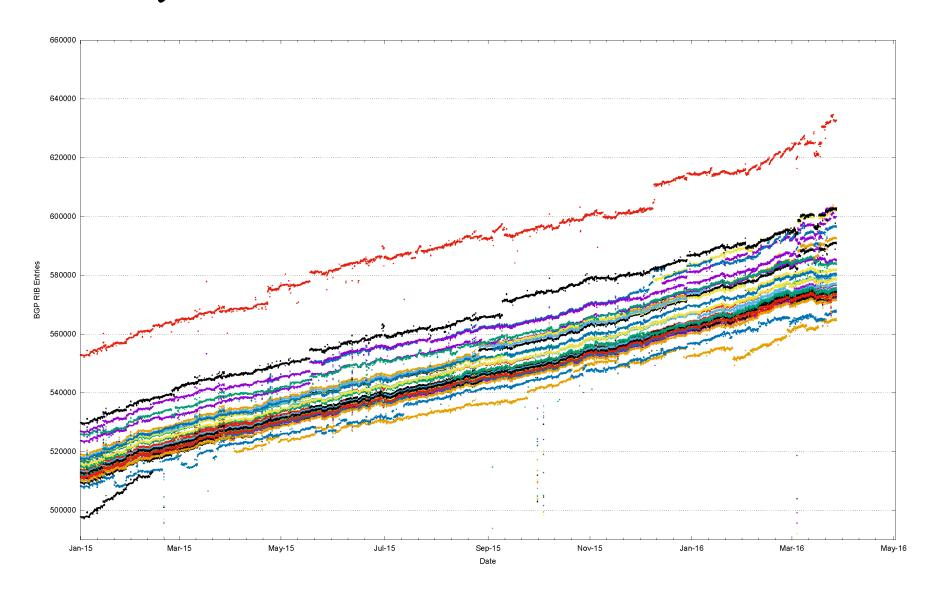
#### 28 Years of Routing the Internet



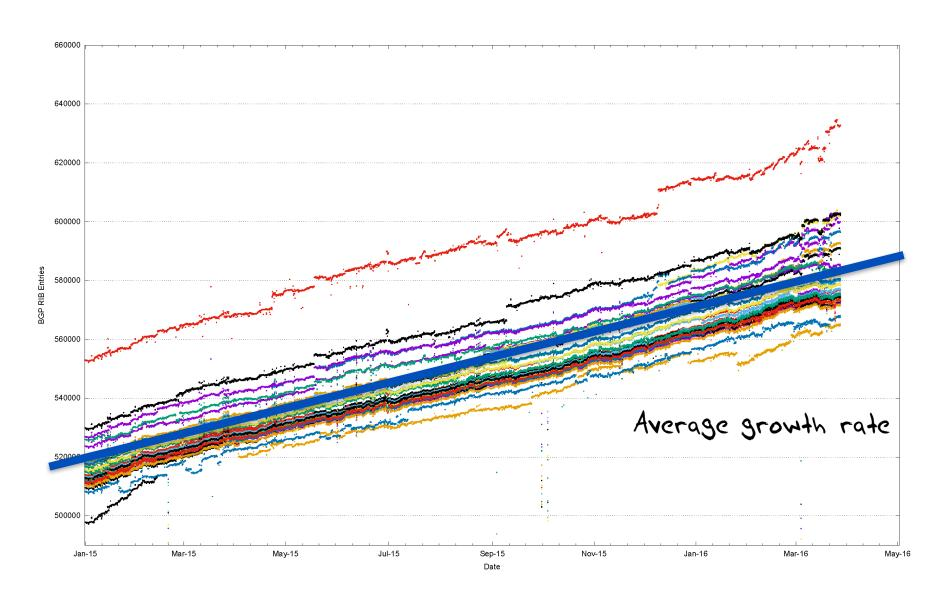
#### 28 Years of Routing the Internet

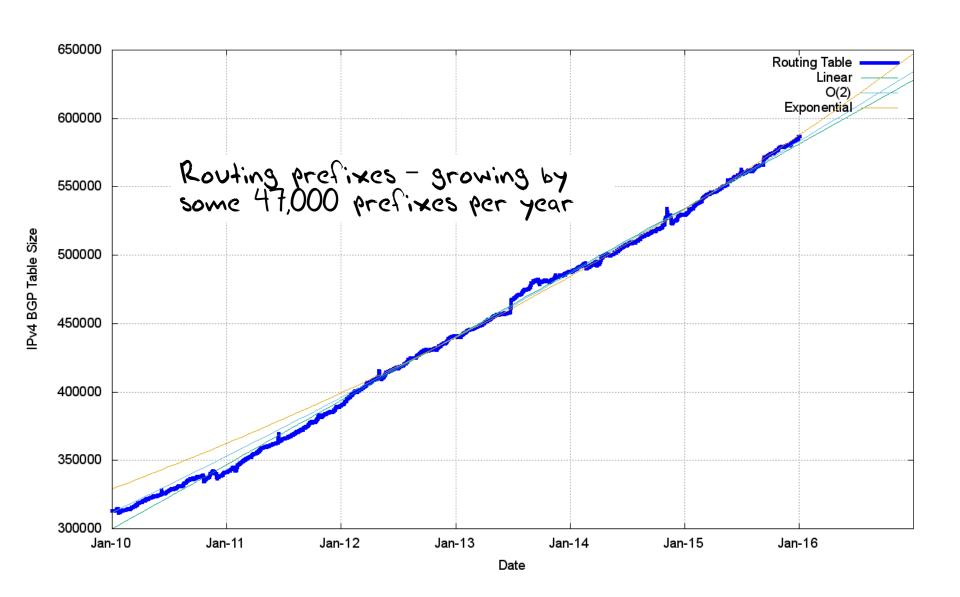


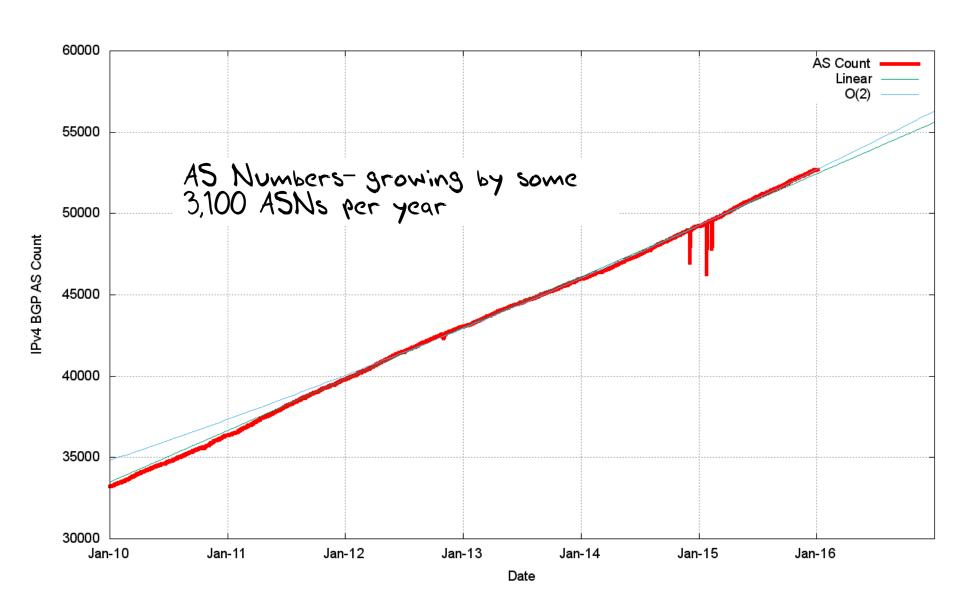
# 2015, as seen at Route Views

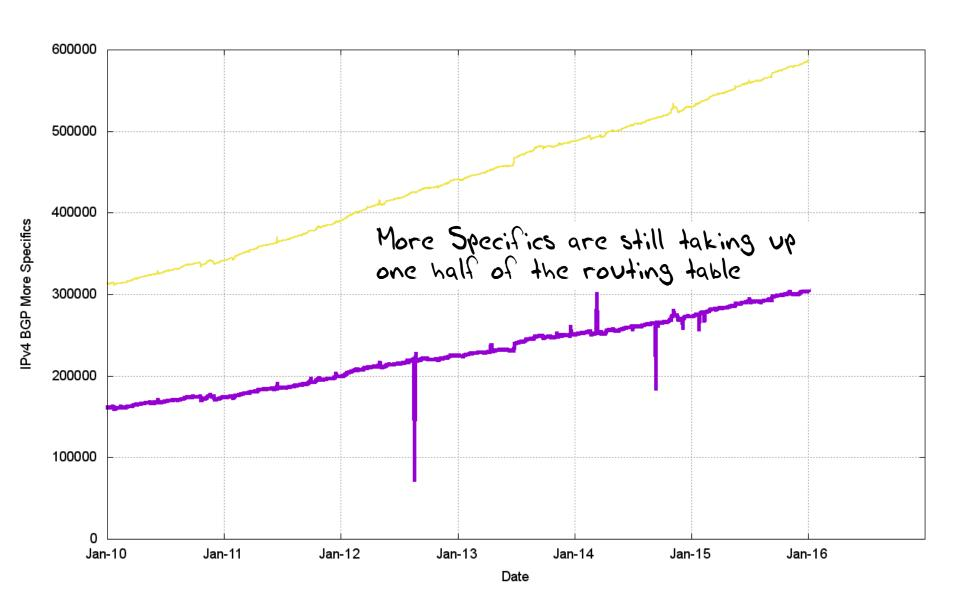


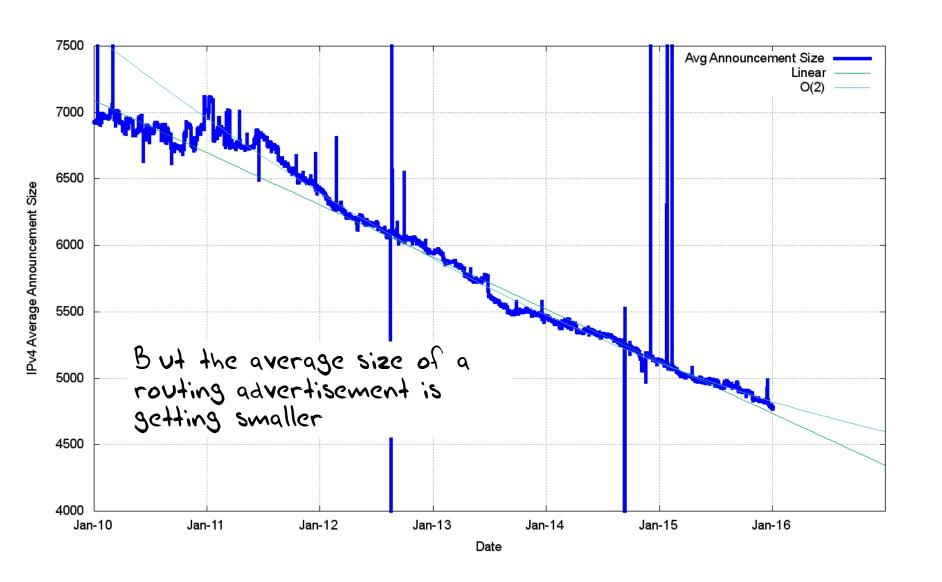
# 2015, as seen at Route Views

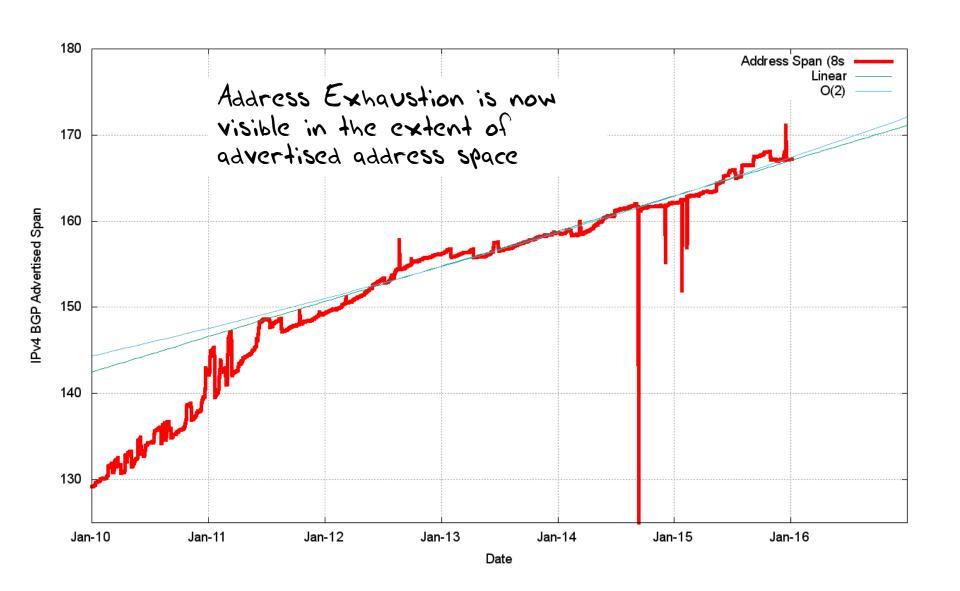


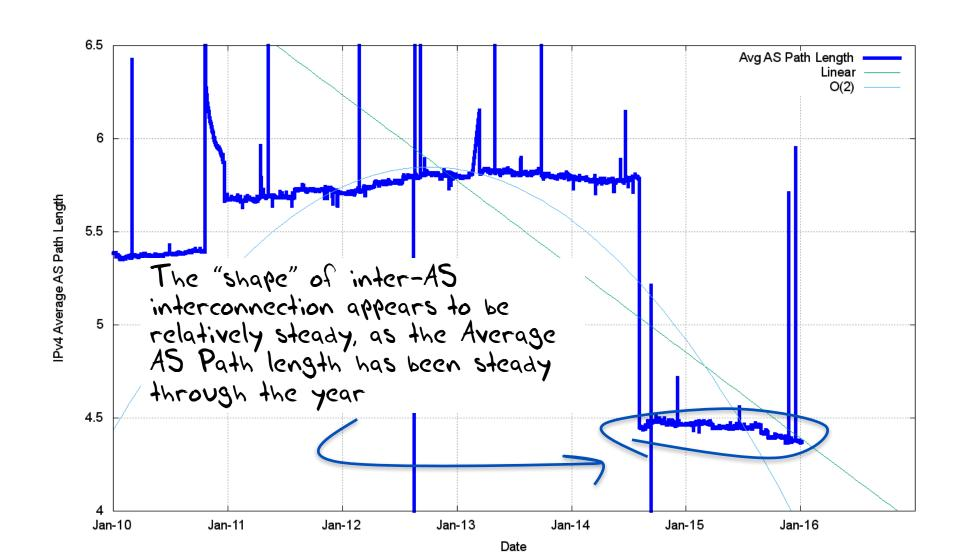












### What happened in 2015 in V4?

- From the look of the growth plots, its business as usual, despite the increasing pressure on IPv4 address availability
- The number of entries in the default-free zone is now heading to 600,000
- The pace of growth of the routing table is still relatively constant at ~50,000 new entries per year
  - IPv4 address exhaustion is not changing this!

# How can the IPv4 network continue to grow when we are running out of IPv4 addresses?

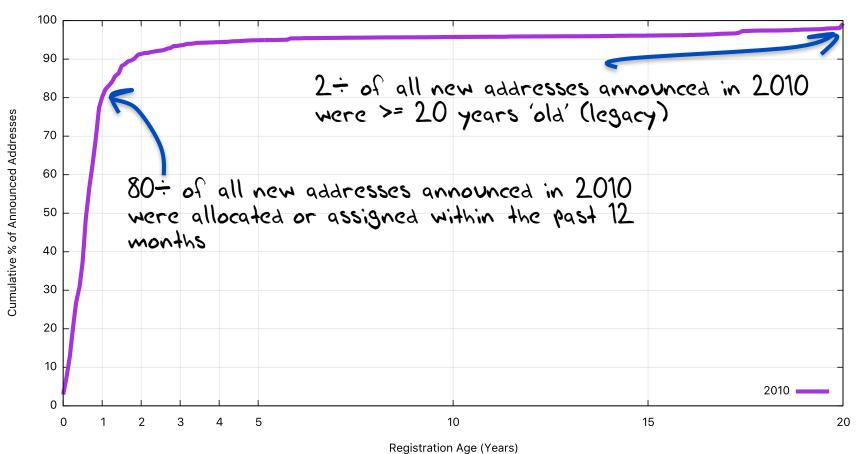
We are now recycling old addresses back into the routing system

Some of these addresses are transferred in ways that are recorded in the registry system, while others are being "leased" without any clear registration entry that describes the lessee

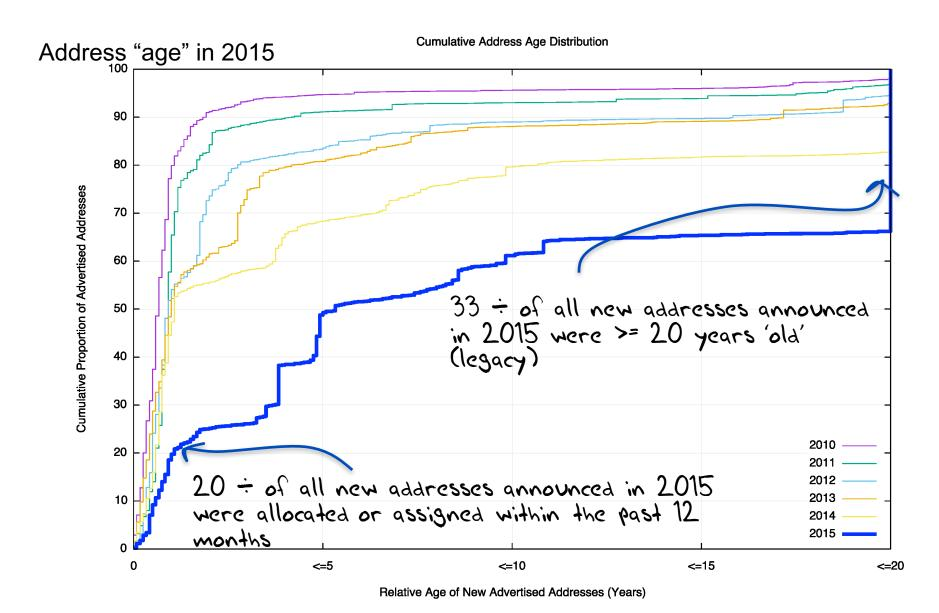
# Address "Age"

Address "age" in 2010





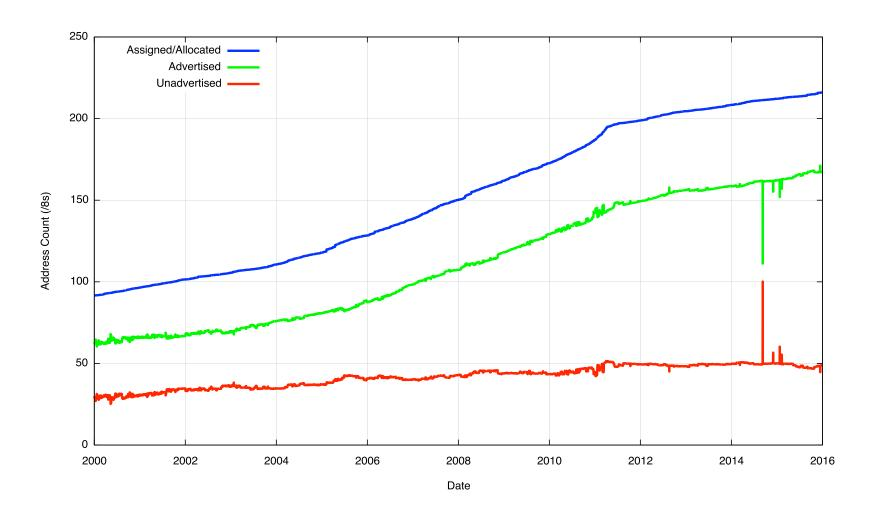
#### IPv4 Address Reuse



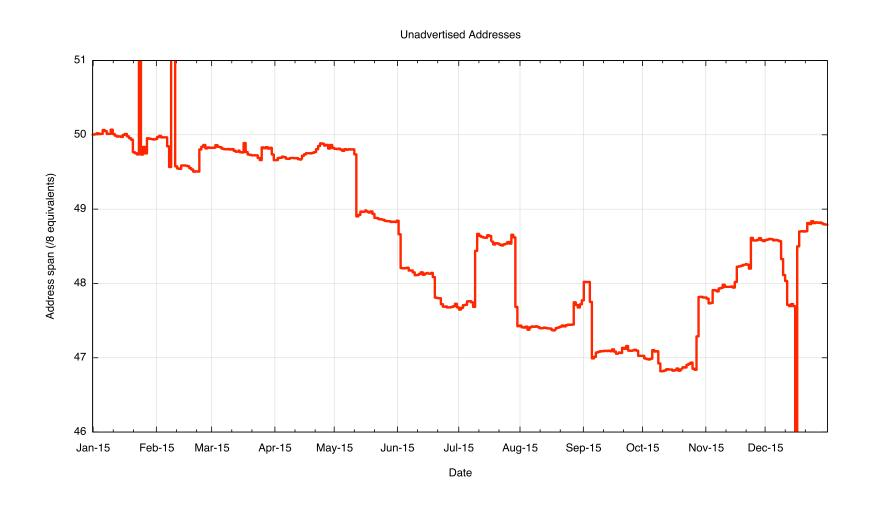
# IPv4 in 2015 - Growth is Steady

- Overall IPv4 Internet growth in terms of BGP is at a rate of some ~47,000 entries p.a.
- But we've run out of the unallocated address pools everywhere except Afrinic
- So what's driving this post-exhaustion growth?
  - Transfers?
  - Last /8 policies in RIPE and APNIC?
  - Leasing and address recovery?

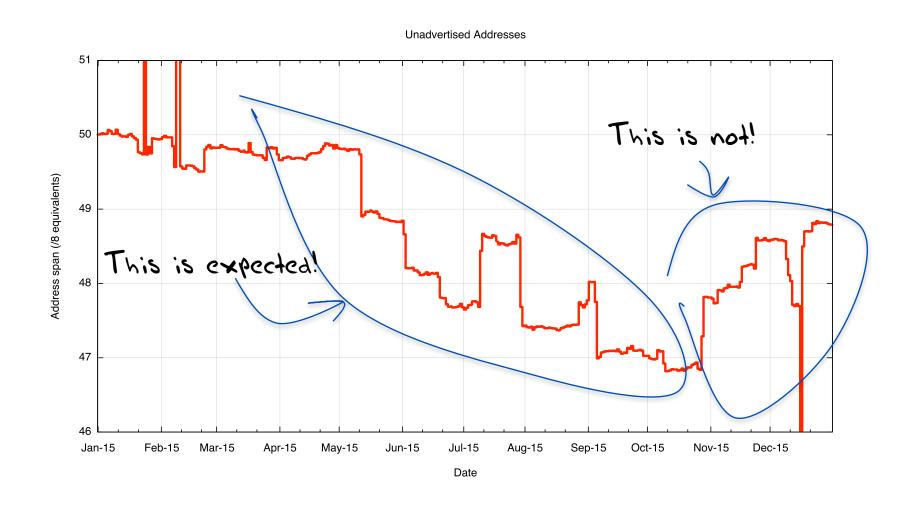
# IPv4: Advertised vs Unadvertised Addresses



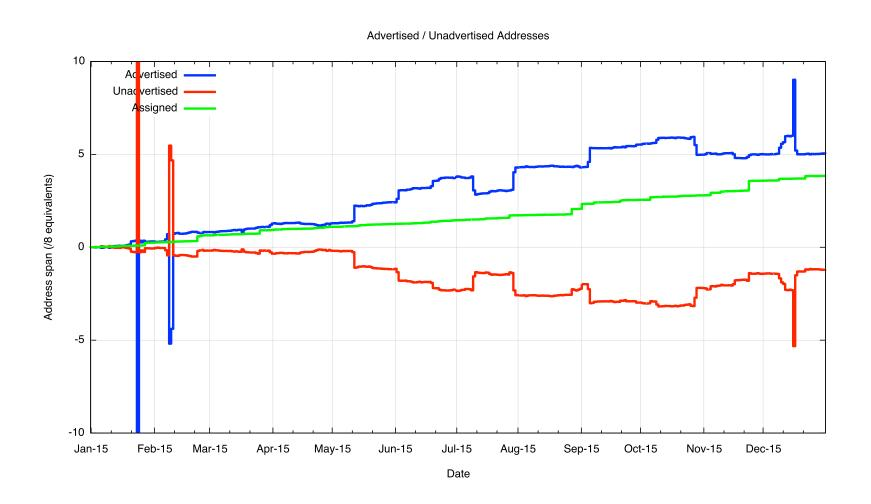
#### IPv4: Unadvertised Addresses



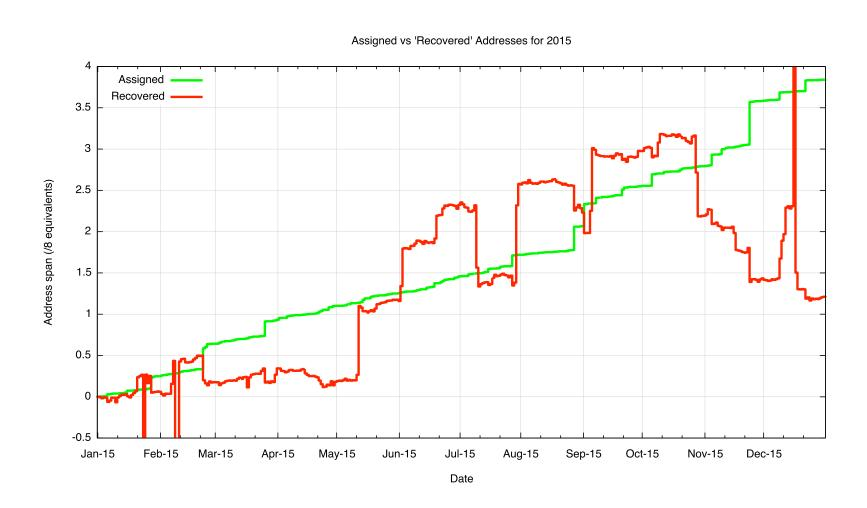
#### IPv4: Unadvertised Addresses



#### IPv4: Unadvertised Addresses



# IPv4: Assigned vs Recovered



#### IPv4 in 2015

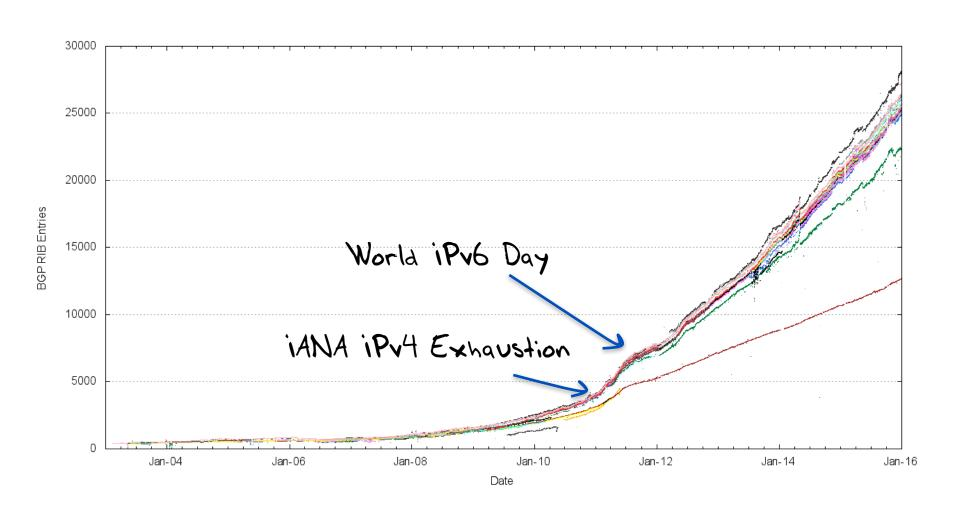
Approximately 4 /8s were assigned and advertised in 2015

- 2.3 /8s were assigned by ARIN
- 1 /8 assigned by AfriNIC

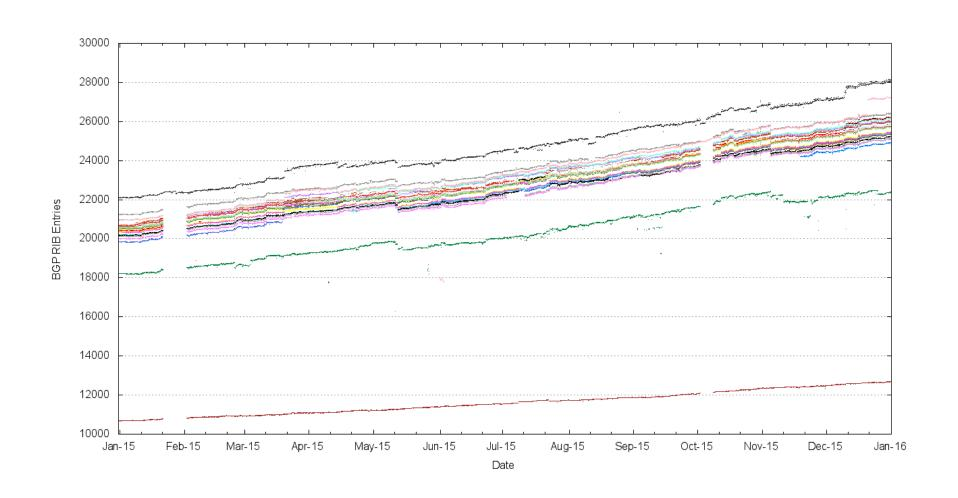
Up to 3 /8s were 'recovered' from the unallocated address pool and advertised during 2015

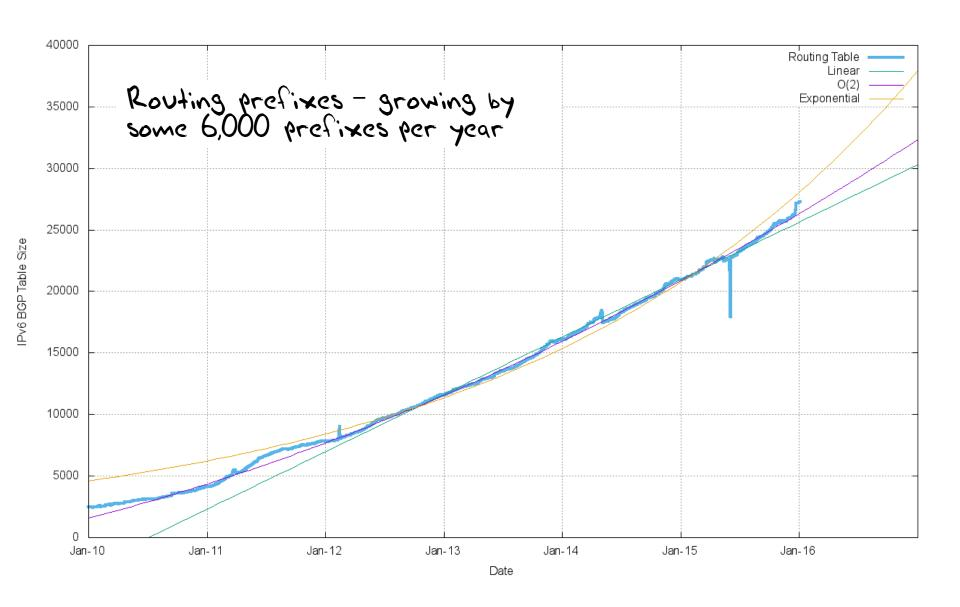
 But 2/8s of addresses were withdrawn in the last two months of the year

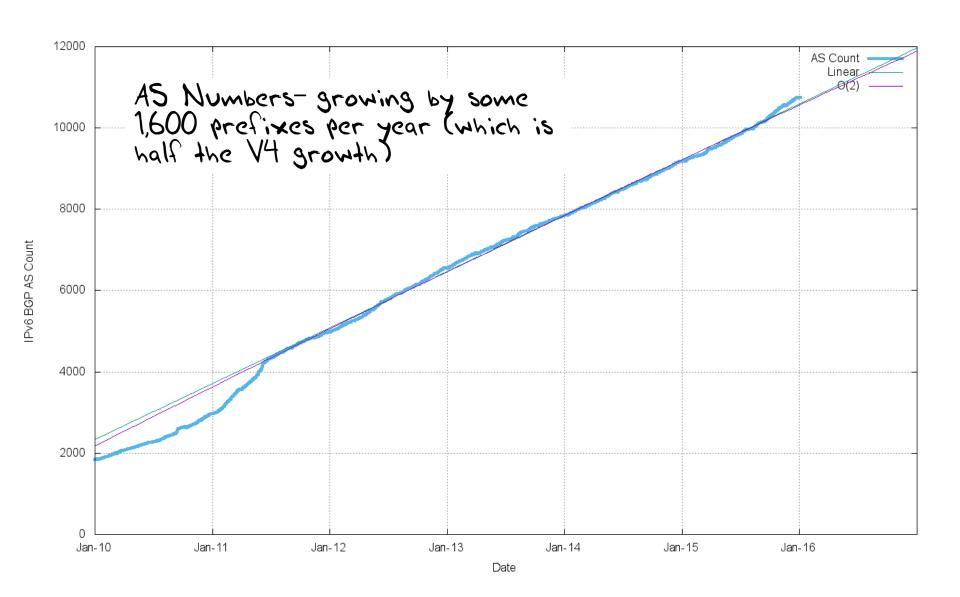
#### The Route Views view of IPv6

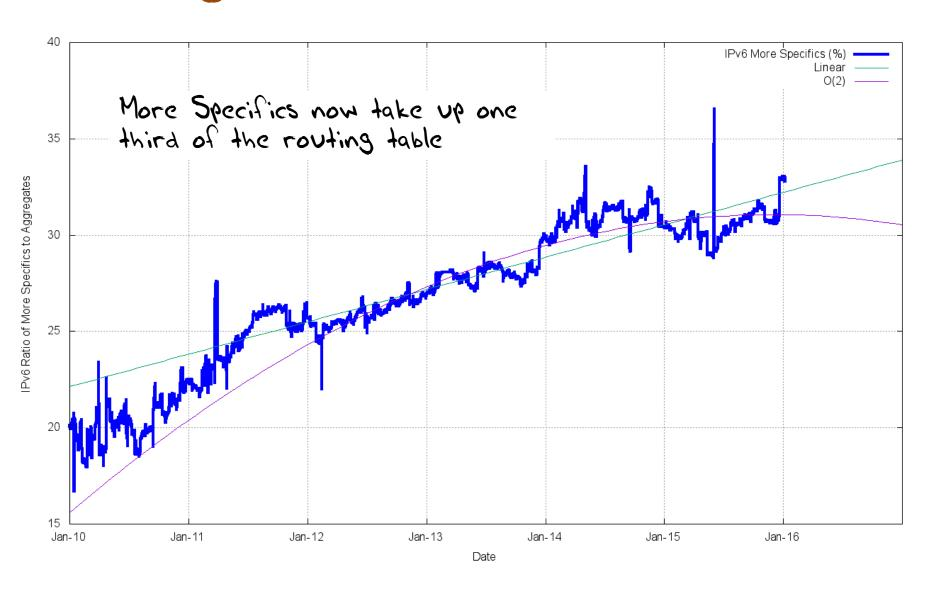


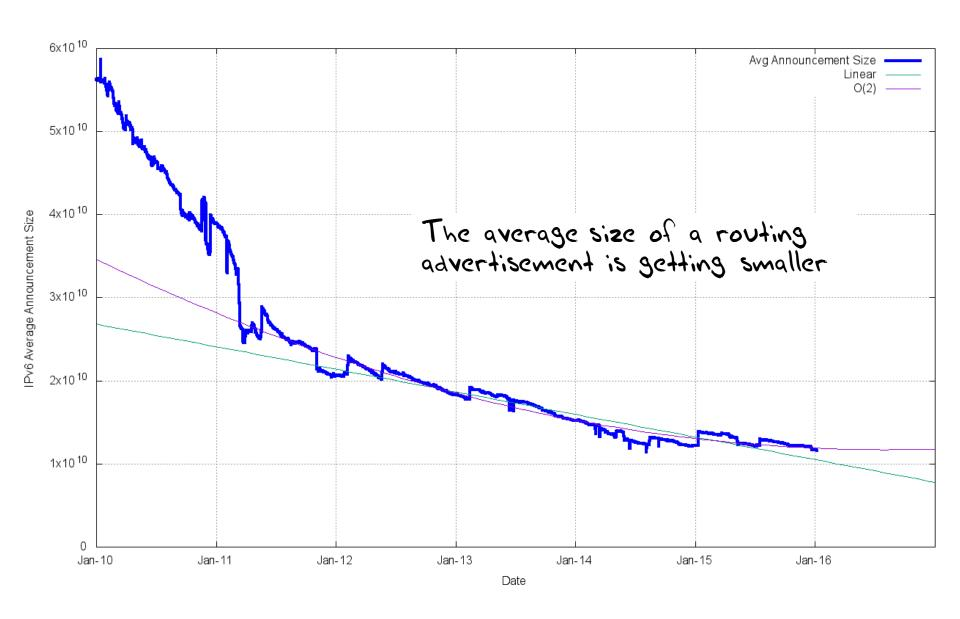
# 2015 for IPv6, as seen at Route Views

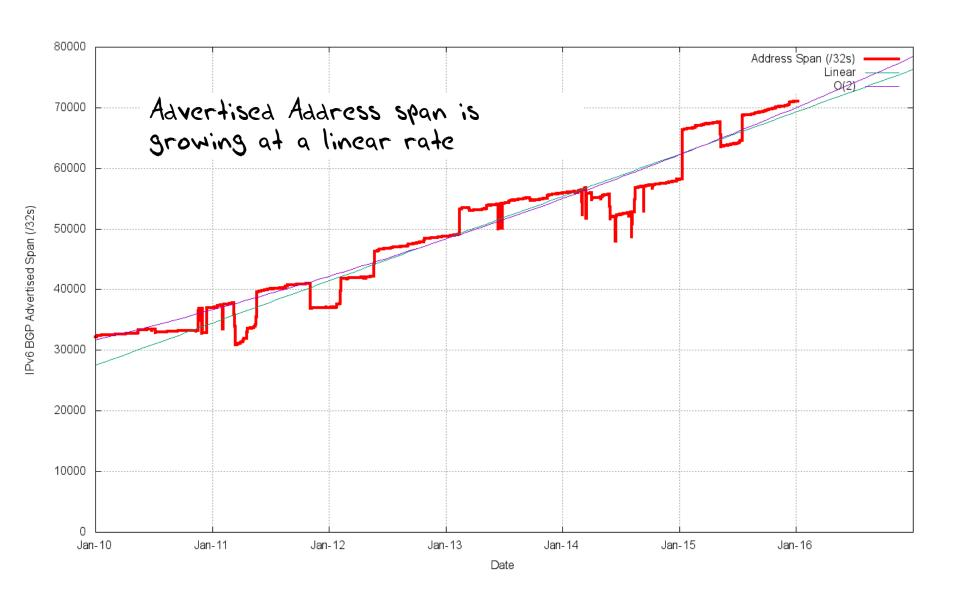


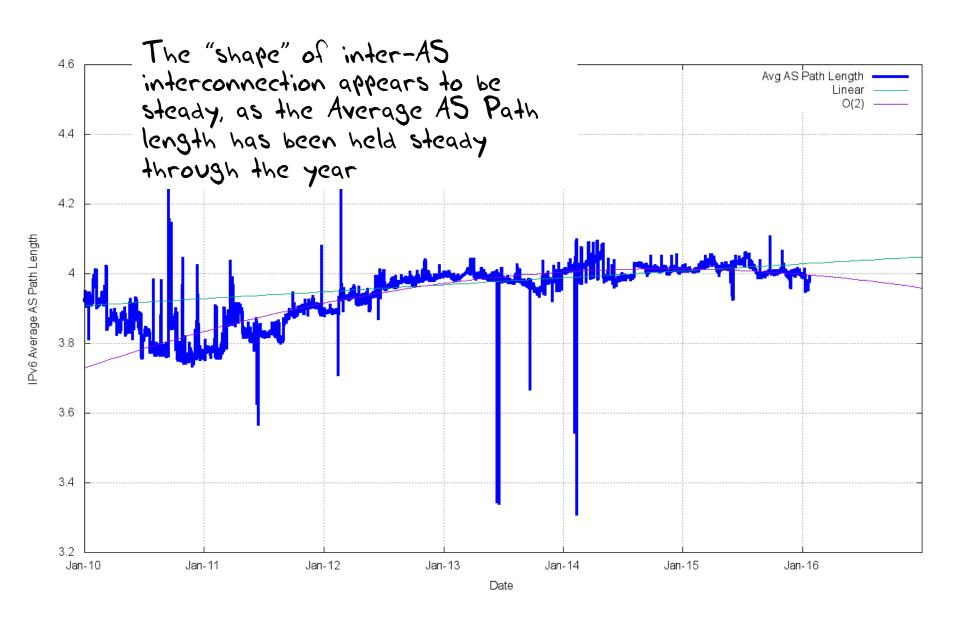












#### IPv6 in 2015

• Overall IPv6 Internet growth in terms of BGP is steady at some 6,000 route entries p.a.

This is growth of BGP route objects is 1/7 of the growth rate of the IPv4 network – as compared to the AS growth rate which is 1/2 of the IPv4 AS number growth rate

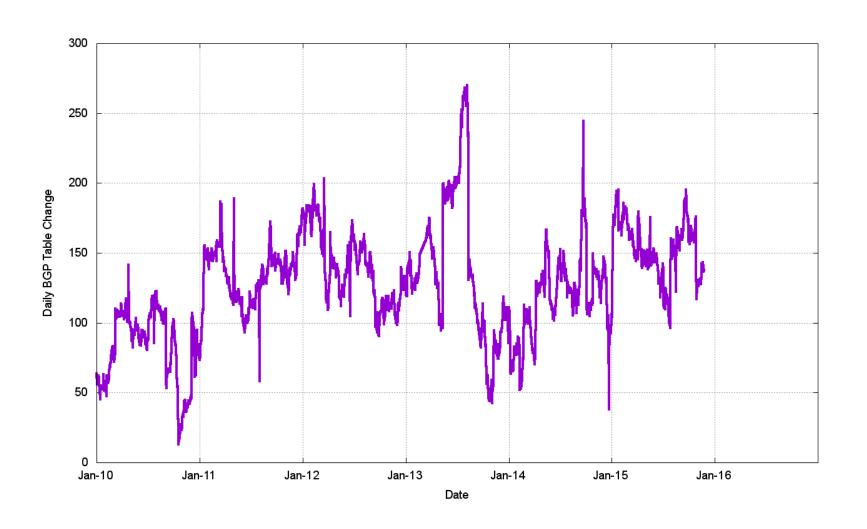
# What to expect

### BGP Size Projections

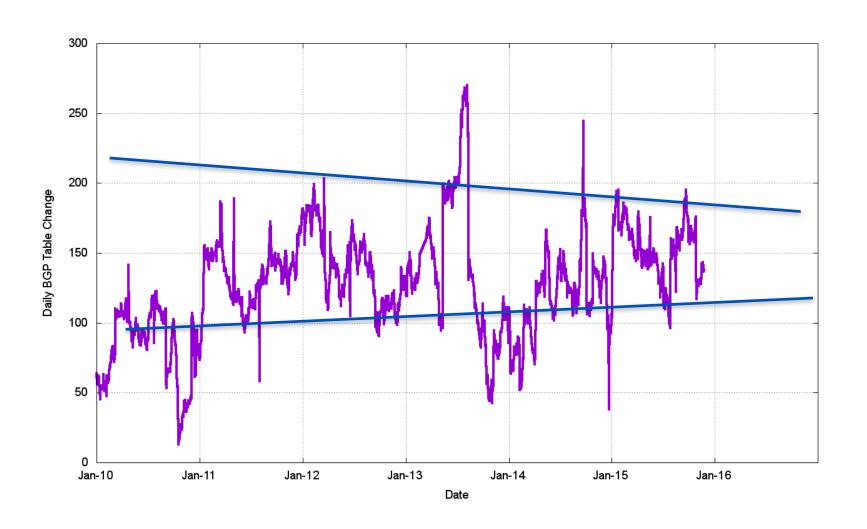
#### For the Internet this is a time of extreme uncertainty

- Registry IPv4 address run out
- Uncertainty over the impacts of any after-market in IPv4 on the routing table
- Uncertainty over IPv6 takeup leads to a mixed response to IPv6 so far, and no clear indicator of trigger points for change

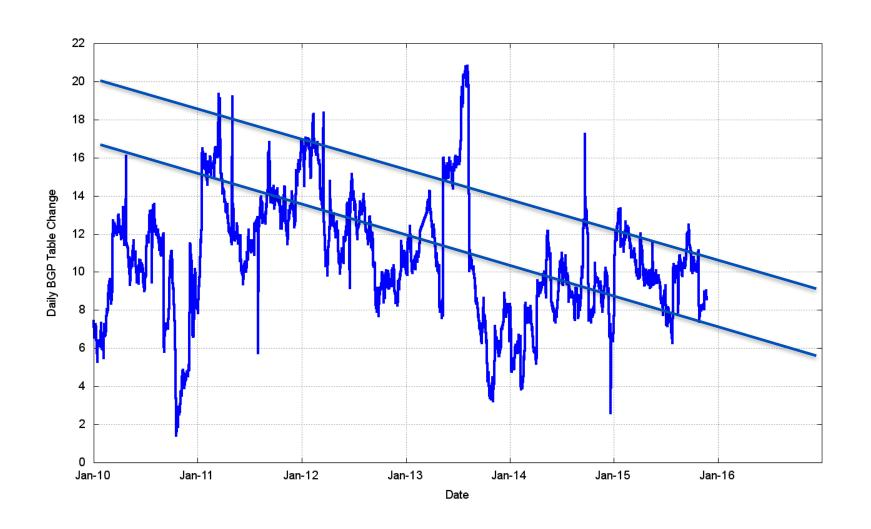
## V4 - Daily Growth Rates



## V4 - Daily Growth Rates



## V4 - Relative Daily Growth Rates



### V4 - Relative Daily Growth Rates

Growth in the V4 network appears to be constant at a long term average of 120 additional routes per day, or some 45,000 additional routes per year

Given that the V4 address supply has run out this implies further reductions in address size in routes, which in turn implies ever greater reliance on NATs

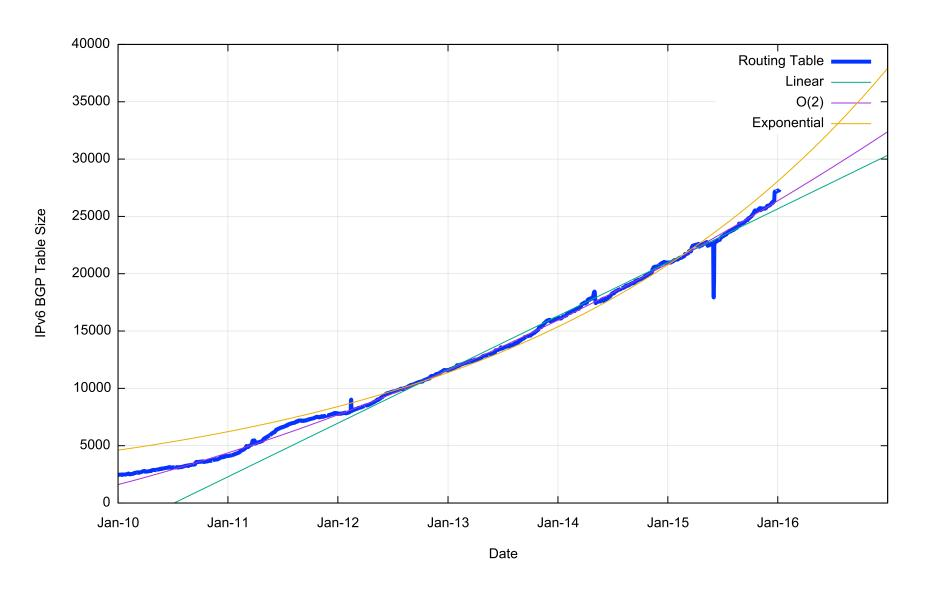
Its hard to see how and why this situation will persist at its current levels over the coming 5 year horizon

## IPv4 BGP Table Size predictions

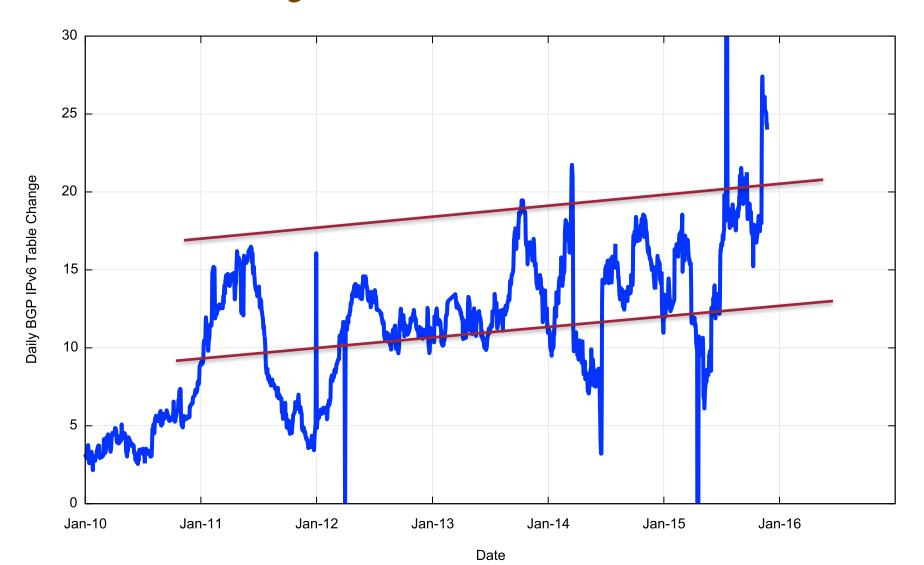
		2014	2013
		PREDICTION	PREDICTION
Jan 2013	441,000		
2014	488,000		
2015	530,000		540,000
2016	586,000	580,000	590,000
2017	628,000	620,000	640,000
2018	675,000	670,000	690,000
2019	722,000	710,000	740,000
2020	768,000	760,000	
2021	815,000		

These numbers are dubious due to uncertainties introduced by IPv4 address exhaustion pressures.

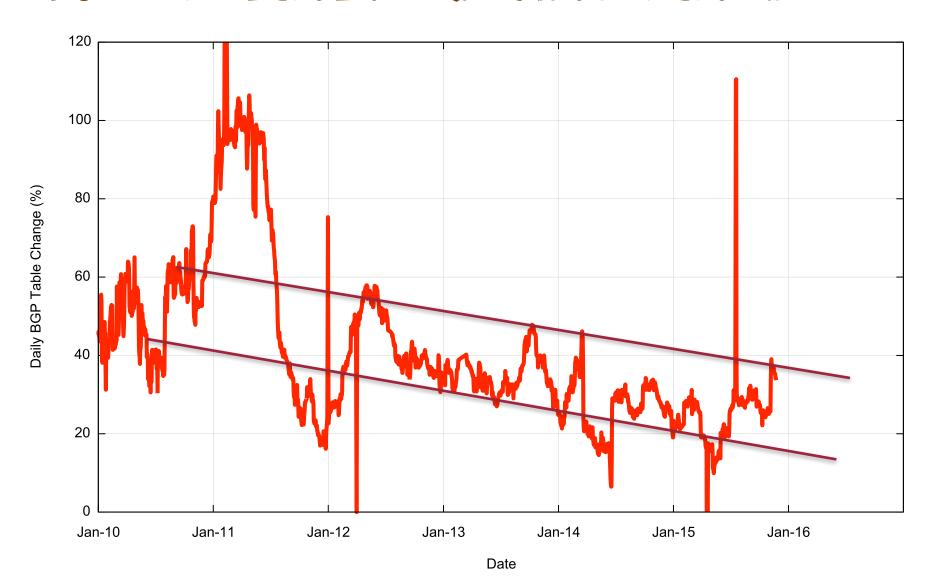
### IPv6 Table Size



## V6 - Daily Growth Rates



#### V6 - Relative Growth Rates



Growth in the V6 network appears to be increasing, but in relative terms this is slowing down.

Early adopters, who have tended to be the V4 transit providers, have already received IPv6 allocation and are routing them. The trailing edge of IPv6 adoption are generally composed of stub edge networks in IPv4. These networks appear not to have made any visible moves in IPv6 as yet.

If we see a change in this picture the growth trend will likely be exponential. But its not clear when such a tipping point will occur

an-10 Jan-11 Jan-12 Jan-13 Jan-14 Jan-15 Jan-16

# IPv6 BGP Table Size predictions

	Exp	onential Model	Linear Model
Jan 2014	16,100 entries		
2015	21,200		
2016	27,000		
2017		38,000	30,000
2018		51,000	35,000
2019		70,000	40,000
2020		94,000	44,000
2021		127,000 🗲	49,000
		Range of potent	ial outcomes

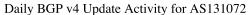
#### BGP Table Growth

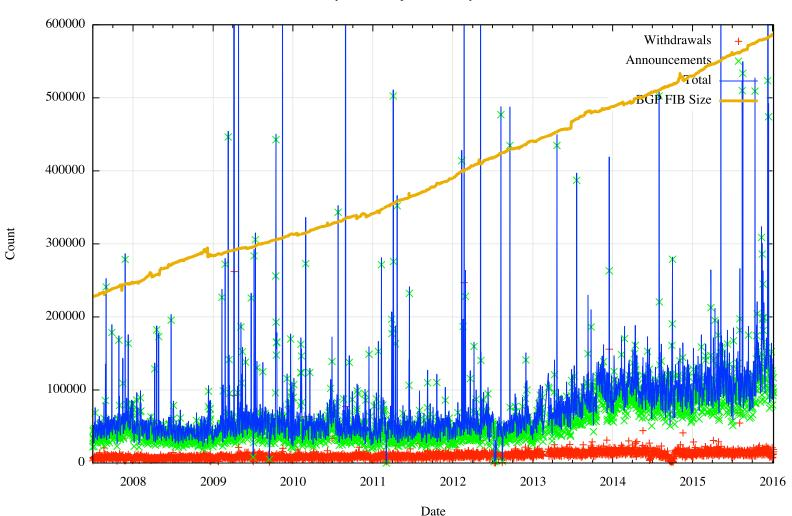
- Nothing in these figures suggests that there is cause for urgent alarm -- at present
- The overall eBGP growth rates for IPv4 are holding at a modest level, and the IPv6 table, although it is growing at a faster relative rate, is still small in size in absolute terms
- As long as we are prepared to live within the technical constraints of the current routing paradigm, the Internet's use of BGP will continue to be viable for some time yet
- Nothing is melting in terms of the size of the routing table as yet

## BGP Updates

- What about the level of updates in BGP?
- Let's look at the update load from a single eBGP feed in a DFZ context

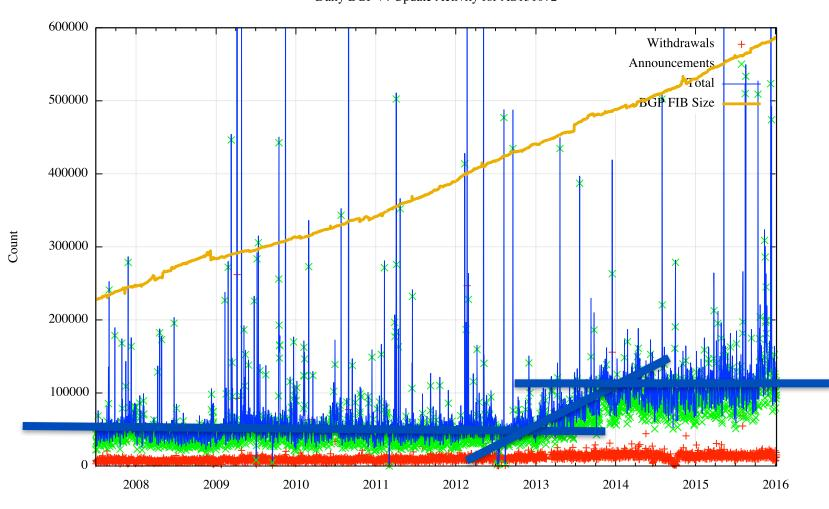
#### Announcements and Withdrawals





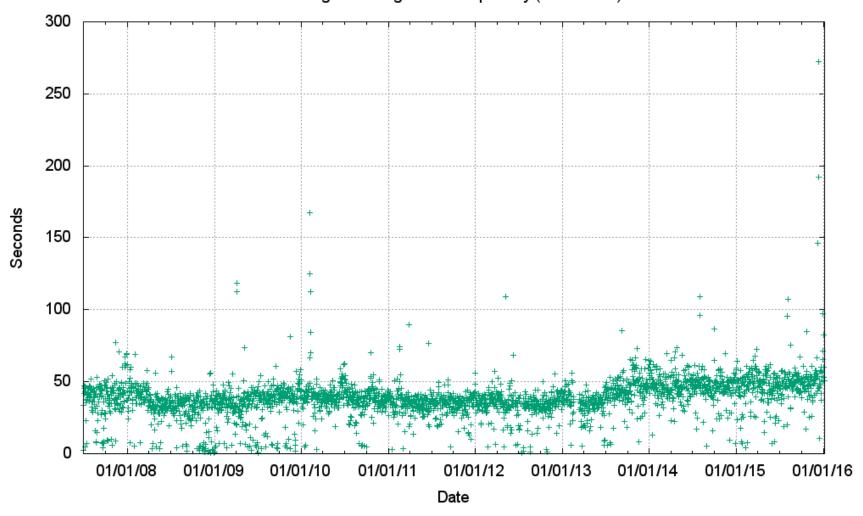
#### Announcements and Withdrawals

Daily BGP v4 Update Activity for AS131072



## Convergence Performance





## Updates in IPv4 BGP

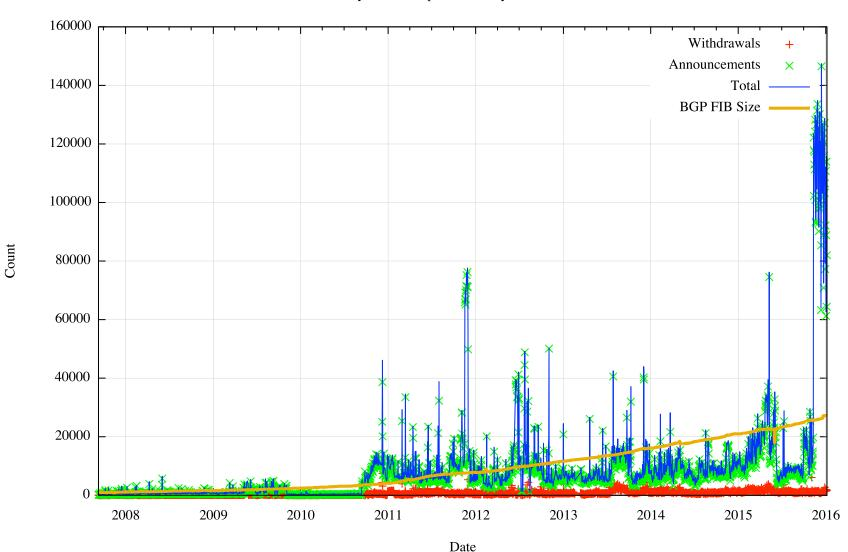
Nothing in these figures is cause for any great level of concern ...

- The number of updates per instability event has been relatively constant, which for a distance vector routing protocol is weird, and completely unanticipated. Distance Vector routing protocols should get noisier as the population of protocol speakers increases, and the increase should be multiplicative.
- But this is not happening in the Internet
- Which is good, but why is this not happening?

Likely contributors to this outcome are the damping effect of widespread use of the MRAI interval by eBGP speakers, and the topology factor, as seen in the relatively constant V4 AS Path Length

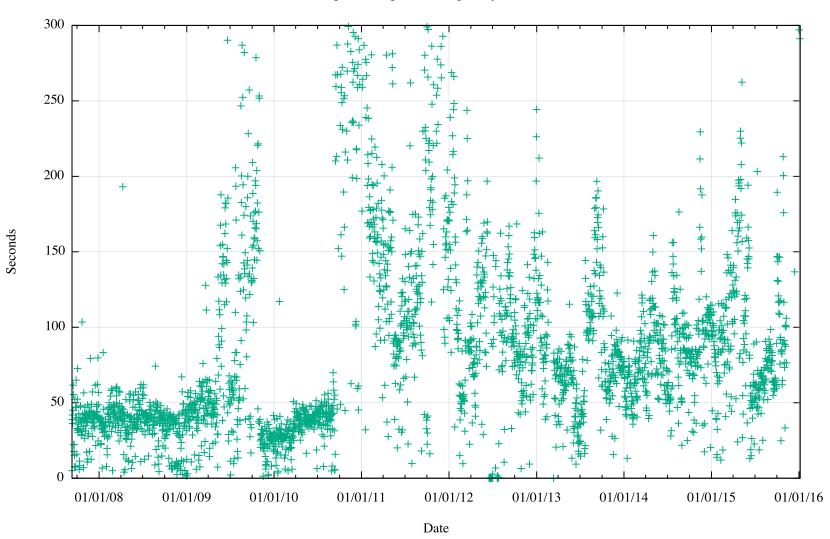
#### V6 Announcements and Withdrawals

Daily BGP v6 Update Activity for AS131072

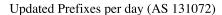


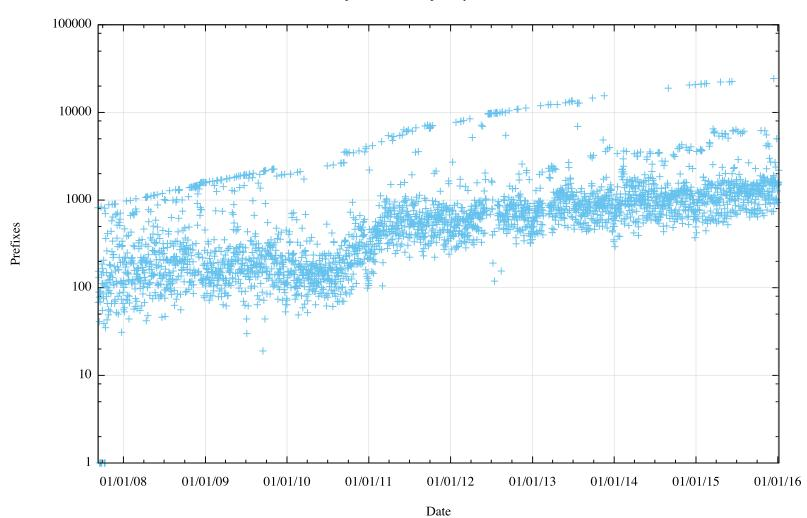
## V6 Convergence Performance

Average Convergence Time per day (AS 131072)



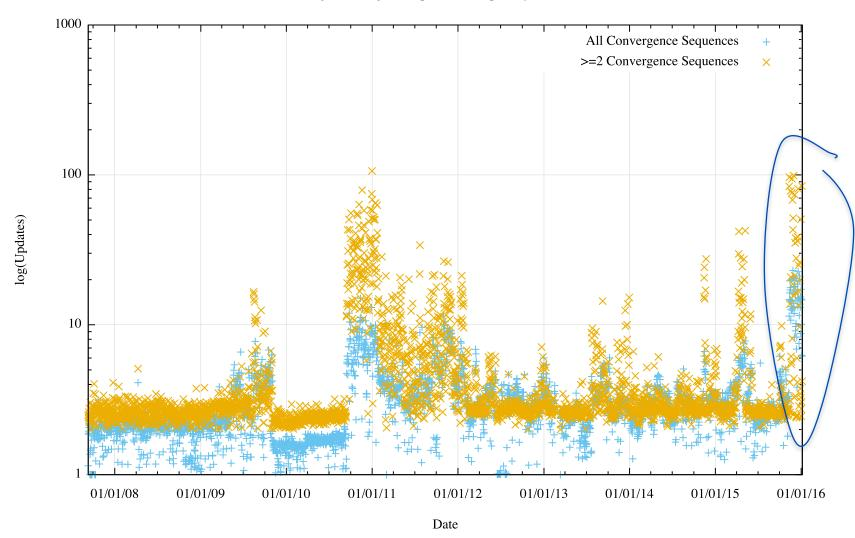
## V6 Updated prefixes per day





## V6 Updates per event

Average Convergence Update Count per day (AS 131072)



## Updates in IPv6 BGP

IPv6 routing behaviour is diverging from IPv4 behaviour The instability is greater

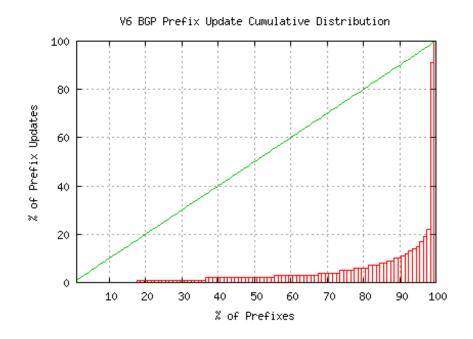
Its not the number of unstable prefixes, but the number of updates and elapsed time for the network to re-converge for each instability event

It this were to happen in the V4 network at the same relative scale it would be a major stability problem!

So what is going on and why has this happened?

## Updates in IPv6

BGP Route Updates are very unequally distributed across the prefix set – they appear to affect a very small number of prefixes which stand out well above the average



## Updates in IPv6

RANK	PREFIX	UPDs	%	Origin AS AS NAME
1	2c0f:fe90::/32	48777	8.99%	36943 webafrica,ZA
2	2407:8c00:ffe1::/48	39060	7.20%	131317 TTSLMEIS-IN TTSL-ISP DIVISION,IN
3	2804:14d:5a82::/48	34537	6.37%	28573 CLARO S.A.,BR
4	2605:cf00::/32	20020	3.69%	46525 RURALWAVE-LTD - Rural Wave,CA
5	2403:8600:ea89::/48	19448	3.58%	131317 TTSLMEIS-IN TTSL-ISP DIVISION,IN
6	2001:470:e9::/48	16613	3.06%	25104 WEBCODE WebCode Ltd.,BG
7	2804:39c:7000::/36	12787	2.36%	<u>28329 G8 NETWORKS LTDA,BR</u>
9	2001:7fb:ff02::/48	11097	2.05%	12654 RIPE-NCC-RIS-AS Reseaux IP Europeens Network Coordination Centre (RIPE NCC), EU
10	2607:f870:1::/48	9530	1.76%	11992 CENTENNIAL-PR - Centennial de Puerto Rico,PR
11	2001:67c:370::/48	9383	1.73%	56554 IETF-MEETING Internet Society,CH
12	2001:67c:1230::/46	9274	1.71%	56554 IETF-MEETING Internet Society,CH
14	2001:df8::/32	8911	1.64%	56554 IETF-MEETING Internet Society,CH
15	2a02:28c8::/32	8208	1.51%	42353 SIMWOOD Simwood eSMS Limited,GB
16	2620:27:f::/48	6064	1.12%	10846 DEERE - Deere & Company,US
17	2804:14d:8085::/48	5703	1.05%	28573 CLARO S.A.,BR
19	2a03:4600::/32	5135	0.95%	44334 RTLNET-ASN RTLNET,FR
20	2804:14d:8080::/48	4992	0.92%	28573 CLARO S.A.,BR

The busiest 48 prefixes accounted for 2/3 of all prefix updates

## In Summary:

- The routing system continues to scale
  - Update rates are steady
  - Convergence times are steady
  - Instability is highly concentrated (a small number of prefixes generate the overwhelming majority of update traffic)
  - Which is great!

#### But

- We have no idea why it is so stable!
- Nor do we understand what will kick the system into instability

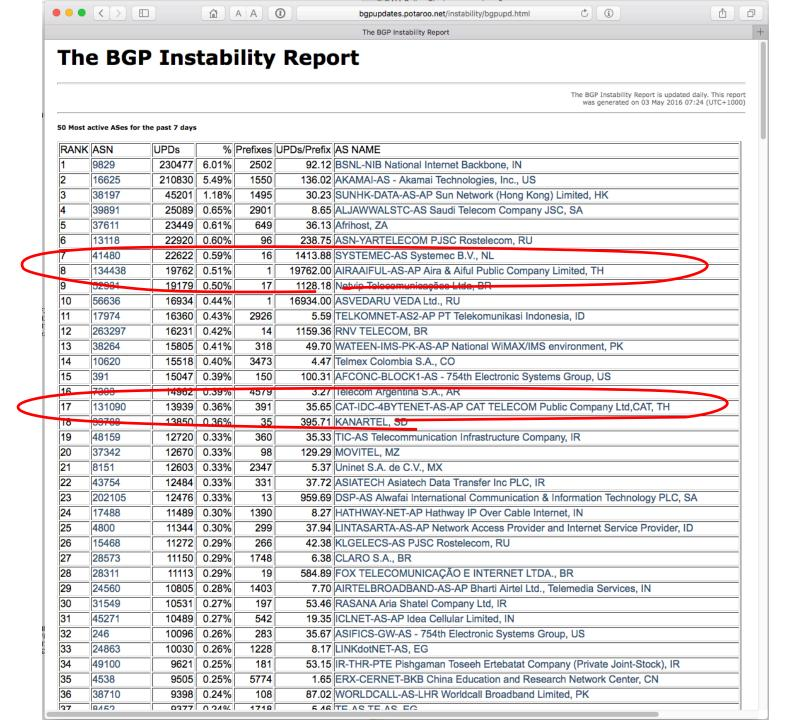
## What can you do?

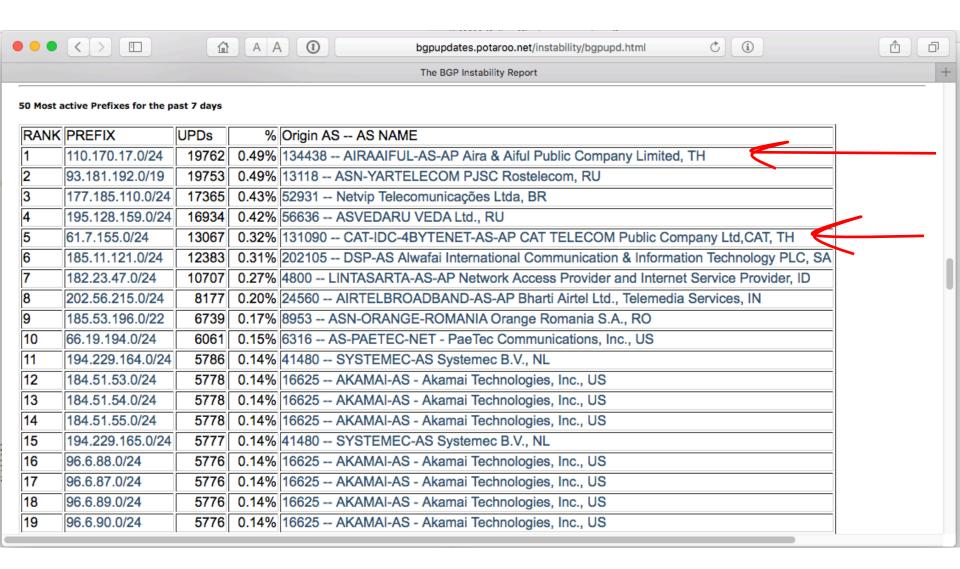


## What can you do?

Stop generating BGP noise!







The BGP IPv6 Instability Report

#### The BGP IPv6 Instability Report

This report is updated daily. The current report was generated on 4 May 2016 01:10 (UTC+1000)

#### 50 Most active ASes for the past 31 days

RANK	ACNI	UPDs	0/	Drofives	UPDs/Prefix	AC NAME
ANK						
1	28573		14.55%	380		CLARO S.A., BR
2	<u>2611</u>	63209		24		BELNET BELNET, BE
3	<u>19210</u>	34618		3		SYNCHRONOSS - SYNCHRONOSS TECHNOLOGIES, US
4	131317	31003		5		TTSLMEIS-IN TTSL-ISP DIVISION, IN
5	37002	22749		10		Reunicable, RE
6	<u>12654</u>	21575		31		RIPE-NCC-RIS-AS Reseaux IP Europeens Network Coordination Centre (RIPE NCC), EU
7	<u>55441</u>	17701	1.97%	13		TATA-DOCOMO-AS-AP D 26/2 TTC INDUSTRIAL AREA MIDC SANPADA, IN
8	263292	17584	1.96%	1		<u>L E M TELECOMUNICAÇÕES LTDA -ME, BR</u>
9	<del>20135</del>	17020	1.89%	8	2127.50	ASSOCIAÇÃO NACIONAL PARA INCLUSÃO DIGITAL - ANID, BR
10	<u>9835</u>	16712	1.86%	11	1519.27	GITS-TH-AS-AP Government Information Technology Services, TH
11	<u> 1937</u>	14262	1 59%	4	3565.50	NCIA NATO Communications and Information Agency, NI
12	200535	13836	1.54%	17	813.88	AS-LEANOR Leanor Communications Ltd., GB
13	36943	11146	1.24%	1	11146.00	webafrica, ZA
14	41741	10393	1.16%	1	10393.00	BBS-AS BBS AS, NO
15	20940	10298	1.15%	334	30.83	AKAMAI-ASN1 Akamai International B.V., US
16	32629	10054	1.12%	2	5027.00	CITY-OF-CHARLOTTE-ASN - City of Charlotte, US
17	16326	7482	0.83%	1	7482.00	SMALS-MVM SmalS-MvM, BE
18	31511	6877	0.77%	1	6877.00	B-RAIL-BE-AS Infrabel NV van publiek recht, BE
19	203338	6750	0.75%	1	6750.00	DDBE-INTERNET SA DIMENSION DATA BELGIUM, BE
20	3382	6528	0.73%	1	6528.00	ERX-JUITA-UINET University of Indonesia, ID
21	56538	6224	0.69%	3	2074.67	ASN-NETACCESS Hotwire, NO
22	11992	5906	0.66%	2	2953.00	CENTENNIAL-PR - Centennial de Puerto Rico, PR
23	204055	5734	0.64%	1	5734.00	CENTRALNIC-ANYCAST-H CentralNic Ltd, GB
24	201303	5733	0.64%	1	5733.00	CENTRALNIC-ANYCAST-F CentralNic Ltd, GB
25	199330	5494	0.61%	1	5494.00	CENTRALNIC-ANYCAST-A CentralNic Ltd, GB
26	17451	5469	0.61%	65	84.14	BIZNET-AS-AP BIZNET NETWORKS, ID
27	39288	5244	0.58%	1	5244.00	CZUBYPL-NET Nette sp. z o.o., PL
28	46047	4749	0.53%	1	4749.00	POLSRI-AS-ID Politeknik Negeri Sriwijaya, ID
29	9829	4465		40		BSNL-NIB National Internet Backbone, IN
30	56237	4093	0.46%	1		UNILA-AS-ID Universitas Lampung, ID
0.4	45000		0.450/			NO. NO. NO.

				The BGP IPv6 Instability Report
RANK	PREFIX	UPDs	%	Origin AS AS NAME
1	2403:8600:ea89::/48	37379	3.92%	131317 TTSLMEIS-IN TTSL-ISP DIVISION, IN
				55441 TATA-DOCOMO-AS-AP D 26/2 TTC INDUSTRIAL AREA MIDC SANPADA, IN
2	2620:11b:4000::/48	34612	3.63%	19210 SYNCHRONOSS - SYNCHRONOSS TECHNOLOGIES, US
3	2804:14d::/40	31325		28573 CLARO S.A., BR
4	2804:14d:8085::/48	31321		28573 CLARO S.A., BR
5	2804:14d:8080::/48	30244		28573 CLARO S.A., BR
6	2c0f:f918:106::/48	22704	2.38%	37002 Reunicable, RE
7	2804:1690::/32	17584		263292 L E M TELECOMUNICAÇÕES LTDA -ME, BR
8	2804:88:a000::/44	16826	1.76%	28135 ASSOCIAÇÃO NACIONAL PARA INCLUSÃO DIGITAL - ANID, BR
9	2804:14d:8000::/40	12992	1.36%	28573 CLARO S.A., BR
10	2407:8c00:ffe1::/48	11156	1.17%	131317 TTSLMEIS-IN TTSL-ISP DIVISION, IN
11	2c0f:fe90::/32	11146	1.17%	36943 webafrica, ZA
12	2a03:6180::/32	10393	1.09%	41741 BBS-AS BBS AS, NO
13	2620:0:2f0::/48	10051	1.05%	32629 CITY-OF-CHARLOTTE-ASN - City of Charlotte, US
14	2001:7fb:ff02::/48	9249	0.97%	12654 RIPE-NCC-RIS-AS Reseaux IP Europeens Network Coordination Centre (RIPE NCC), EU
15	2a02:2c40::/32	9022		2611 BELNET BELNET, BE
16	2a02:2c40::/32 2401:9d00:1112::/48		0.95% 0.88%	2611 BELNET BELNET, BE  9835 GITS-TH-AS-AP Government Information Technology Services, TH
16			0.95% 0.88% 0.86%	2611 BELNET BELNET, BE  9835 GITS-TH-AS-AP Government Information Technology Services, TH  9835 GITS-TH-AS-AP Government Information Technology Services, TH
16	2401:9d00:1112::/48	8408 8232 7918	0.95% 0.88% 0.86% 0.83%	2611 BELNET BELNET, BE  9835 GITS-TH-AS-AP Government Information Technology Services, TH  9835 GITS-TH-AS-AP Government Information Technology Services, TH  28573 CLARO S.A., BR
16 17	2401:9d00:1112::/48 2401:9d00:1111::/48	8408 8232 7918	0.95% 0.88% 0.86% 0.83%	2611 BELNET BELNET, BE  9835 GITS-TH-AS-AP Government Information Technology Services, TH  9835 GITS-TH-AS-AP Government Information Technology Services, TH
16 17 18	2401:9d00:1112::/48 2401:9d00:1111::/48 2804:14c:8583::/48	8408 8232 7918	0.95% 0.88% 0.86% 0.83% 0.76%	2611 BELNET BELNET, BE  9835 GITS-TH-AS-AP Government Information Technology Services, TH  9835 GITS-TH-AS-AP Government Information Technology Services, TH  28573 CLARO S.A., BR
16 17 18 19	2401:9d00:1112::/48 2401:9d00:1111::/48 2804:14c:8583::/48 2a01:690::/29	8408 8232 7918 7482	0.95% 0.88% 0.86% 0.83% 0.76% 0.75%	2611 BELNET BELNET, BE  9835 GITS-TH-AS-AP Government Information Technology Services, TH  9835 GITS-TH-AS-AP Government Information Technology Services, TH  28573 CLARO S-A., BR  16326 - SMALS MVM SmalS-MvM, BE
16 17 18 19 20	2401:9d00:1112::/48 2401:9d00:1111::/48 2804:14c:8583::/48 2a01:690::/29 2001:67c:1a17::/48	8408 8232 7918 7482 7110	0.95% 0.88% 0.86% 0.83% 0.76% 0.75%	2611 BELNET BELNET, BE  9835 GITS-TH-AS-AP Government Information Technology Services, TH  9835 GITS-TH-AS-AP Government Information Technology Services, TH  28573 CLARO S.A., BR  16326 SMALS MVM SmalS-MvM, BE  1837 NCIA NATO Communications and Information Agency, NL
16 17 18 19 20 21 22	2401:9d00:1112::/48 2401:9d00:1111::/48 2804:14c:8583::/48 2a01:690::/29 2001:67c:1a17::/48 2001:67c:1a10::/45	8408 8232 7918 7482 7110 7108	0.95% 0.88% 0.86% 0.83% 0.76% 0.75% 0.75% 0.72%	2611 BELNET BELNET, BE  9835 GITS-TH-AS-AP Government Information Technology Services, TH  9835 GITS-TH-AS-AP Government Information Technology Services, TH  28573 CLARO S.A., BR  16326 SMALS MVM SmalS-MvM, BE  1837 NCIA NATO Communications and Information Agency, NL  1837 NCIA NATO Communications and Information Agency, NL
16 17 18 19 20 21 22	2401:9d00:1112::/48 2401:9d00:1111::/48 2804:14c:8583::/48 2a01:690::/29 2001:67c:1a17::/48 2001:67c:1a10::/45 2a04:4720::/30	8408 8232 7918 7482 7110 7108 6877	0.95% 0.88% 0.86% 0.83% 0.76% 0.75% 0.75% 0.72%	2611 BELNET BELNET, BE  9835 GITS-TH-AS-AP Government Information Technology Services, TH  9835 GITS-TH-AS-AP Government Information Technology Services, TH  28573 CLARO S.A., BR  10926 SMALS MVM SmalS-MvM, BE  1837 NCIA NATO Communications and Information Agency, NL  1837 NCIA NATO Communications and Information Agency, NL  31511 B-RAIL-BE-AS Infrabel NV van publiek recht, BE
16 17 18 19 20 21 22 23	2401:9d00:1112::/48 2401:9d00:1111::/48 2804:14c:8583::/48 2a01:690::/29 2001:67c:1a17::/48 2001:67c:1a10::/45 2a04:4720::/30 2a07:d40::/29	8408 8232 7918 7482 7110 7108 6877 6750	0.95% 0.88% 0.86% 0.75% 0.75% 0.72% 0.71% 0.70%	2611 BELNET BELNET, BE  9835 GITS-TH-AS-AP Government Information Technology Services, TH  9835 GITS-TH-AS-AP Government Information Technology Services, TH  28573 CLARO S.A., BR  16326 - SMALS MVM SmalS-MvM, BE  1837 NCIA NATO Communications and Information Agency, NL  1837 NCIA NATO Communications and Information Agency, NL  31511 B-RAIL-BE-AS Infrabel NV van publiek recht, BE  203338 DDBE-INTERNET SA DIMENSION DATA BELGIUM, BE  20940 AKAMAI-ASN1 Akamai International B.V., US
16 17 18 19 20 21 22 23 24 25 26	2401:9d00:1112::/48 2401:9d00:1111::/48 2804:14c:8583::/48 2a01:690::/29 2001:67c:1a17::/48 2001:67c:1a10::/45 2a04:4720::/30 2a07:d40::/29 2a02:26f0:70::/48	8408 8232 7918 7482 7110 7108 6877 6750 6675	0.95% 0.88% 0.86% 0.75% 0.75% 0.72% 0.71% 0.70%	2611 BELNET BELNET, BE  9835 GITS-TH-AS-AP Government Information Technology Services, TH  9835 GITS-TH-AS-AP Government Information Technology Services, TH  28573 CLARO S.A., BR  16326 SMALS MVM SmalS-MvM, BE  1837 NCIA NATO Communications and Information Agency, NL  1837 NCIA NATO Communications and Information Agency, NL  31511 B-RAIL-BE-AS Infrabel NV van publiek recht, BE  203338 DDBE-INTERNET SA DIMENSION DATA BELGIUM, BE  20940 AKAMAI-ASN1 Akamai International B.V., US
16 17 18 19 20 21 22 23 24 25	2401:9d00:1112::/48 2401:9d00:1111::/48 2804:14c:8583::/48 2a01:690::/29 2001:67c:1a17::/48 2001:67c:1a10::/45 2a04:4720::/30 2a07:d40::/29 2a02:26f0:70::/48 2001:6a8::/32	8408 8232 7918 7482 7110 7108 6877 6750 6675 6650	0.95% 0.88% 0.86% 0.83% 0.76% 0.75% 0.75% 0.72% 0.71% 0.70% 0.70% 0.69%	2611 BELNET BELNET, BE  9835 GITS-TH-AS-AP Government Information Technology Services, TH  9835 GITS-TH-AS-AP Government Information Technology Services, TH  28573 CLARO S.A., BR  16326 - SMALS MVM SmalS-MvM, BE  1837 NCIA NATO Communications and Information Agency, NL  1837 NCIA NATO Communications and Information Agency, NL  31511 B-RAIL-BE-AS Infrabel NV van publiek recht, BE  203338 DDBE-INTERNET SA DIMENSION DATA BELGIUM, BE  20940 AKAMAI-ASN1 Akamai International B.V., US
16 17 18 19 20 21 22 23 24 25 26	2401:9d00:1112::/48 2401:9d00:1111::/48 2804:14c:8583::/48 2a01:690::/29 2001:67c:1a17::/48 2001:67c:1a10::/45 2a04:4720::/30 2a07:d40::/29 2a02:26f0:70::/48 2001:6a8::/32 2a00:b2c0:fade::/48	8408 8232 7918 7482 7110 7108 6877 6750 6675 6650 6613	0.95% 0.88% 0.86% 0.83% 0.76% 0.75% 0.75% 0.72% 0.71% 0.70% 0.69% 0.69% 0.68%	2611 BELNET BELNET, BE  9835 GITS-TH-AS-AP Government Information Technology Services, TH  9835 GITS-TH-AS-AP Government Information Technology Services, TH  28573 CLARO S-A., BR.  16926 - SMALS MVM SmalS-MvM, BE  1837 NCIA NATO Communications and Information Agency, NL  1837 NCIA NATO Communications and Information Agency, NL  31511 B-RAIL-BE-AS Infrabel NV van publiek recht, BE  203338 DDBE-INTERNET SA DIMENSION DATA BELGIUM, BE  20940 AKAMAI-ASN1 Akamai International B.V., US  2611 BELNET BELNET, BE

Trat's it!

Questions?